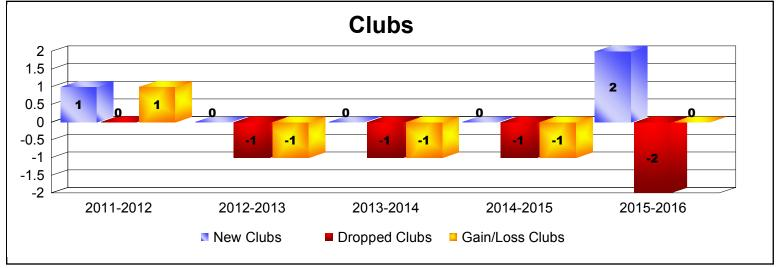
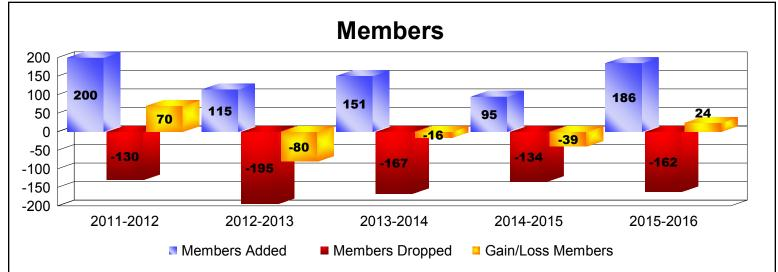
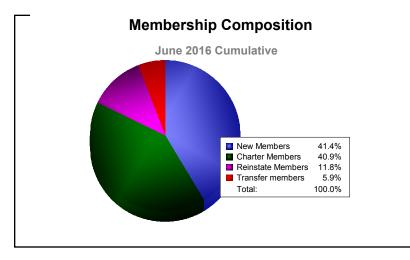
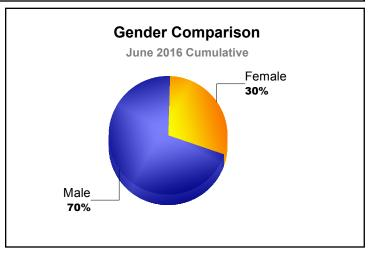
District U 1 QUEBEC As of June 2016 Cumulative

Year	New Clubs	Dropped Clubs	Gain/ Loss Clubs	New Members	Charter Members	Reinstate Members	Transfer Members	Total Member Added	Total Members Dropped	Gain/ Loss Members
2011-2012	1	0	1	152	32	10	6	200	-130	70
2012-2013	0	-1	-1	107	0	6	2	115	-195	-80
2013-2014	0	-1	-1	137	0	10	4	151	-167	-16
2014-2015	0	-1	-1	84	4	7	0	95	-134	-39
2015-2016	2	-2	0	77	76	22	11	186	-162	24
Average	1	-1	0	111	22	11	5	149	-158	-8





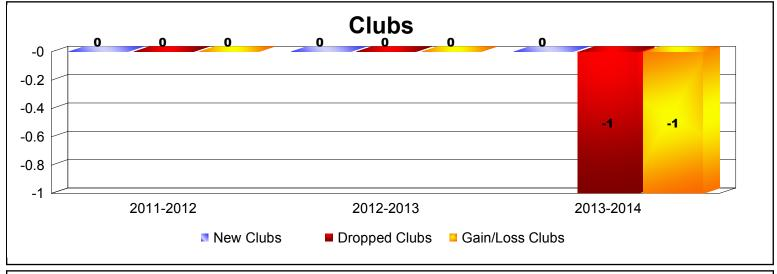


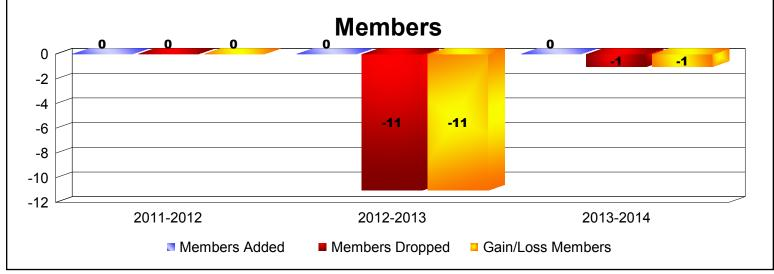


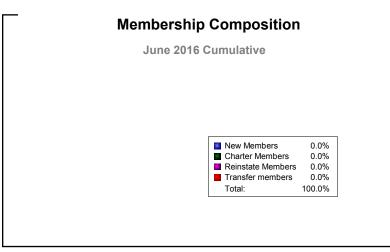
MBR0065 Page 1 of 2 9/15/2016 10:41:56AM

District U 1 ONTARIO As of June 2016 Cumulative

Year	New Clubs	Dropped Clubs	Gain/ Loss Clubs	New Members	Charter Members	Reinstate Members	Transfer Members	Total Member Added	Total Members Dropped	Gain/ Loss Members
2011-2012	0	0	0	0	0	0	0	0	0	0
2012-2013	0	0	0	0	0	0	0	0	-11	-11
2013-2014	0	-1	-1	0	0	0	0	0	-1	-1
Average	0	0	0	0	0	0	0	0	-4	-4









MBR0065 Page 2 of 2 9/15/2016 10:41:56AM